

# Recommendations for the Detection and Mitigation of Laurel Wilt Disease in Avocado and Related Tree Species in the Home Landscape<sup>1</sup>

Jonathan H. Crane, Jeff Wasielewski, Daniel Carrillo, Romina Gazis, Bruce Schaffer, Fredy Ballen, and Edward Evans<sup>2</sup>

## Background

Dooryard (homegrown) avocado fruit are enjoyed by hundreds of thousands of Florida residents. In addition to providing fruit, they offer habitat for wildlife and canopy cover in urban areas. There are over 600,000 avocado trees in Florida home landscapes (Evans and Crane 2019). Most dooryard trees are in Miami-Dade, Broward, Palm Beach, and Lee Counties in southern Florida, but they are also planted in many central Florida counties.

Laurel wilt disease (LW) is caused by *Raffaelea lauricola*, a fungal mutualistic symbiont (two or more organisms mutually benefiting from living together) of the redbay ambrosia beetle (*Xyleborus glabratus*) (Figure 1). The redbay ambrosia beetle and *R. lauricola* are native to India, Japan, Myanmar, and Taiwan (Carrillo et al. 2014). A few years after the beetle and its symbiont were inadvertently introduced into the United States, other ambrosia beetle (AB) species already in Florida have been contaminated with *Raffaelea lauricola*, and some of them (*X. bispinatus* and *X. volvulus*) can transmit the disease (Carrillo et al. 2012; Carrillo et al. 2014). The beetles use the fungus directly as a food source, cultivating fungal gardens within their galleries. The fungus uses the tree's tissue as a source of nutrients.




Figure 1. (A) The redbay ambrosia beetle (*Xyleborus glabratus*), the primary vector of the laurel wilt pathogen, and secondary vectors, (B) *X. volvulus* and (C) *X. bispinatus*. Credits: D. Carrillo, UF/IFAS

- 1. This document is HS1358, one of a series of the Horticultural Sciences Department, UF/IFAS Extension. Original publication date February 2020. Visit the EDIS website at https://edis.ifas.ufl.edu for the currently supported version of this publication.
- 2. Jonathan H. Crane, professor and tropical fruit crops Extension specialist, Horticultural Sciences Department, UF/IFAS Tropical Research and Education Center; Jeff Wasielewski, commercial tropical fruit crops Extension agent, UF/IFAS Extension Miami-Dade County; Daniel Carillo, associate professor, Entomology and Nematology Department; Romina Gazis, assistant professor, Plant Pathology Department; Bruce Schaffer, professor, Horticultural Sciences Department; Fredy Ballen, data management analyst II, Food and Resource Economics Department; and Edward Evans, professor, agricultural economist, Food and Resource Economics Department, UF/IFAS TREC; UF/IFAS Extension, Gainesville, FL 32611.

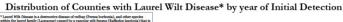
The Institute of Food and Agricultural Sciences (IFAS) is an Equal Opportunity Institution authorized to provide research, educational information and other services only to individuals and institutions that function with non-discrimination with respect to race, creed, color, religion, age, disability, sex, sexual orientation, marital status, national origin, political opinions or affiliations. For more information on obtaining other UF/IFAS Extension publications, contact your county's UF/IFAS Extension office. U.S. Department of Agriculture, UF/IFAS Extension Service, University of Florida, IFAS, Florida A & M University Cooperative Extension Program, and Boards of County Commissioners Cooperating. Nick T. Place, dean for UF/IFAS Extension.

Trees become infected with the LW pathogen when a contaminated ambrosia beetle bores into the tree's xylem (water-conducting tissue) to form galleries and inoculates these galleries with R. lauricola. The infection triggers the tree's natural defense mechanism designed to wall off the pathogen through the production of tyloses (outgrowths of xylem cells that detach from the cell wall and dam up the vascular tissue) and gums (Inch et al. 2012; Inch and Ploetz 2012). Unfortunately, before the tree can successfully wall off the fungus, the fungus repeatedly spreads to new sections of the tree, which keeps triggering the tree's defense system. After a relatively short period of time, the waterconducting tissue (xylem) becomes plugged with tyloses and gums, and water can no longer flow to the leaves and stems, causing the tree to wilt, die back, and die. Time from infection to tree death depends on several factors but can range from three weeks up to three months.

In the United States, native trees in the Lauraceae (Laurel plant family) and non-native trees in this family, such as avocado, are susceptible to LW (Table 1). In addition, at least 32 avocado cultivars have been documented to succumb to LW (Table 2).

### Timeline on the Spread of Laurel Wilt in Florida

Laurel wilt was inadvertently introduced into the United States in 2002 at Port Wentworth, Georgia, when wooden packing material, infested with the redbay ambrosia beetle carrying the LW pathogen, was imported from Asia (Mayfield and Thomas 2006) (Figure 2). The redbay ambrosia beetle-fungal pathogen complex was detected in north Florida in 2005 and central Florida in 2006 due to movement of beetle-infested wood. In 2007, the first confirmed avocado tree death in a home landscape occurred in Jacksonville (Duval County), Florida (Mayfield et al. 2008). In February 2010, the redbay ambrosia beetle was detected in a natural area 21 miles (33.7 km) north of the south Florida avocado production area in Miami-Dade County (Okins 2010; Ploetz et al. 2011). By 2011 the first confirmed swampbay (Persea borbonia) tree to succumb to LW was documented in this natural area, and by 2012, LW was detected in a commercial avocado grove (J. Crane, personal communication). Since that time, LW has been detected in all of Florida's 67 counties (Figure 2).



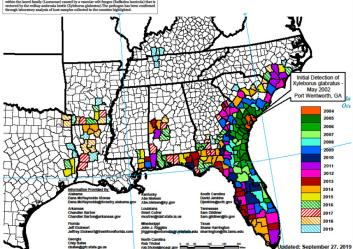


Figure 2. Distribution of laurel wilt disease in the United States as of 2019. The redbay ambrosia beetle (*Xyleborus glabratus*) was first detected in 2002 and the link to the fungal pathogen it carries (*Raffaelea lauricola*) was made in 2004. Laurel wilt has been detected in all of Florida's 67 counties. Credits: USDA Forest Service

#### Update

At present, LW has been detected in 11 southeastern US states, including Alabama, Arkansas, Florida, Georgia, Kentucky, Louisiana, Mississippi, North Carolina, South Carolina, Tennessee, and Texas (USDA Forest Service 2019) (Figure 2). The spread of LW by the redbay ambrosia beetle in natural areas has been estimated to be 15 to 34 miles per year, but the rate of movement through urban areas of Florida with native and avocado trees is unknown (Koch and Smith 2008). Over half a billion native trees in the Lauraceae family have been killed by the disease (Hughes et al. 2017; Snyder 2014; Spence et al. 2013; Rodgers et al. 2014). The potential for human-assisted spread of LW through the movement of ambrosia-beetle-infested wood or plant material is a major concern. Currently, LW has spread as far west as eastern Texas but has not yet reached California. These states have dooryard and commercial avocado trees and along with Mexico and Central and South America are at risk of LW (Crane 2015).

At least nine native and four non-native tree species in the Lauraceae family are susceptible to LW (Table 1). This includes redbay (*Persea borbonia*), a common understory tree found throughout the natural areas of the Florida peninsula and southeastern United States, and swampbay (*P. palustris*), which is common in some areas of southern Florida. The native California bay (*Umbellularia californica*) has been shown to be susceptible to attack by the redbay ambrosia beetle and the LW pathogen (Fraedrich 2008). In addition to the redbay ambrosia beetle, two other native AB species (Xyleborus volvulus and X. bispinatus) have been documented to carry the LW pathogen and transmit the disease (Atkinson et al. 2013; Carrillo et al. 2012; Carrillo et al. 2014) (Figure 1). These beetles bore into host trees (e.g., avocado and redbay) and reproduce in the galleries (tunnels) they form, thus spending most of their lifecycle protected from predators. The development time from egg to adult is between one and two months, depending upon temperatures and tree host species. Logs, limbs, sections of limbs, and stumps may all be infested. Research has demonstrated that chipping wood significantly reduces the number of AB that emerge from the chipped wood (Spence et al. 2011). Furthermore, the laurel wilt pathogen is not able to survive in chipped wood. The time from initial beetle contact with a host tree to tree damage or death varies with the host species, tree health, and tree size, and ranges from about 21 days to about three months or more.

In addition to natural spread of LW by AB through natural areas, LW can be moved by infested wood products (e.g., firewood and logs moved by entrepreneurs, residents, landscape companies, pruning companies, and wood-turners); movement of wood products to landfills that don't burn or bury materials; and illegal dumping of wood products (logs, brush, limbs, etc.).

#### Symptoms of LW and AB Infestation

1. Leaf and green stem wilt

- 2. Leaf color change from green or light green to dark purplish green or bluish green to greenish brown to brown
- 3. Dead, desiccated leaves hanging on the tree branches
- 4. Stem and limb dieback
- 5. Inspection of the trunk and major limbs may show dried sap (white, crystalline powder-like material) or sawdust tubes protruding from the bark.
- 6. The sapwood below the bark will have dark blue-brown, brown, or black streaks. Normally this sapwood should be white to yellowish with no dark staining or streaking. The staining might not appear evenly along the tree.
- 7. In addition, small, dark holes in the sapwood indicate wood-boring beetles are present.



Figure 3. (A) Dooryard avocado tree with symptoms of laurel wilt; (B) wilting of green leaves; (C) desiccation (browning) of leaves; (D) dieback of stems and limbs; (E) powdery sawdust and (F) frass (sawdust) tubes from ambrosia beetle boring; and (G) blackish or brown streaking of the sapwood under the bark showing holes made by ambrosia beetles boring. Credits: J. H. Crane, UF/IFAS

## Current Control Recommendations for Dooryard Avocado Trees

- 1. Report any suspicious redbay, swampbay, camphor, sassafras, and avocado trees to the **Division of Plant Industry (DPI) at 1-888-397-1517** or your local county UF/IFAS Extension office. These trees are all in the laurel family. Laurel wilt has not been documented in plants outside the laurel family. Trees in other families such as oaks, maples, mangoes, sapodilla, and citrus are not susceptible to the fungus that causes LW.
- 2. A sample of sapwood from trees suspected of having LW may be collected and submitted to DPI or a UF/IFAS Plant Diagnostic Center (https://plantpath.ifas.ufl.edu/extension/plant-diagnostic-services/diagnostic-labs/).
- 3. Avocado, redbay, and other woody LW host trees should not be moved or sold as firewood, tree trimmings, BBQ smoke-wood, mulch, or wood-turning material. For more information, visit https://www.dontmovefirewood.org/.
- 4. At this time, there are no approved fungicide treatments to prevent or cure laurel-wilt-affected avocado trees in the home landscape.
- 5. The issue of disposal of dead or dying trees is complicated by numerous state, county, and local regulations. Current recommendations for urban and rural residents with redbay, swampbay, or avocado trees that have LW vary, but these trees should be destroyed because of their potential as AB habitat and reproduction sites that will increase the beetle population and further spread the disease. Chipping and tarping infested wood material

has been shown to be an effective sanitation procedure to reduce the potential for AB to survive and reproduce (Spence et al. 2011).

- 6. Potential options for tree disposal vary by county and local regulations and may include cutting the tree down and placing the wood into the urban debris stream (i.e., the wood is taken to the local landfill and destroyed or buried); cutting the tree into sections, chipping or grinding the entire tree, then covering the debris with a tarp for at least seven days; or composting the tree by cutting it to the ground, placing all wood (or chips) on top of the stump, and covering it with a tarp all the way to the ground. However, composting is not allowed in some urban areas, so please contact your local county government for guidance. Burning is *not* recommended because of the necessity to obtain state, county, and/or municipal burn permits and the danger of uncontrolled burning by residents.
- 7. Extreme caution should be used when moving live host trees (e.g., redbay and avocado) and wood products into counties, states, and areas outside the United States where LW is not yet found. Insect- and disease-free containerized host trees should only be purchased from registered nurseries, and trees showing any signs of wilt or dieback should be destroyed immediately.

Please contact your local UF/IFAS Extension office for more information (http://sfyl.ifas.ufl.edu/ find-your-local-office/).

### **Frequently Asked Questions**

- 1. Are leaf wilt and stem dieback symptoms indicative of an ambrosia beetle-laurel wilt disease attack? Not necessarily. Wilting of leaves and young stems, dead leaves hanging onto the stems, and stem and limb dieback may be due to a lightning strike, flooding, severe drought events, or an infestation of one or more of the many AB already in Florida. However, these symptoms are similar to those caused by LW infection, and therefore the tree should be tested to determine if the LW pathogen is present.
- 2. *Can the laurel wilt pathogen live in soil?* No, the LW pathogen needs a living host and does not survive in the soil.
- 3. *Can I replace my dead avocado tree with a new avocado tree*? Yes. In general, AB are not attracted to young avocado trees with small stem diameter. This is thought to be because a small trunk and limbs are not a suitable site

for AB to make galleries in which they can grow the LW pathogen and reproduce. Furthermore, the LW pathogen cannot survive in the soil, so newly planted avocado trees are not in danger of contracting the pathogen through the soil.

- 4. *Are there any LW pathogen-resistant avocado varieties?* There do not appear to be any resistant avocado varieties, although testing continues.
- 5. Should I apply insecticides to try to control ambrosia beetles? There are contact insecticides that can kill ambrosia beetles, but most of them are not available for homeowner use, and ambrosia beetles spend most (~90%) of their time inside the tree, where contact insecticides will not reach them.

More information about LW and AB may be found at:

- UF/IFAS (https://sfyl.ifas.ufl.edu)
- UF/IFAS Electronic Digital Information System (free publications) (https://edis.ifas.ufl.edu/)
- UF/IFAS Tropical Research and Education Center (https://trec.ifas.ufl.edu/RAB-LW-2/index.shtml)
- FDACS Division of Plant Industry (DPI) (https://www. fdacs.gov/Divisions-Offices/Plant-Industry)
- DPI—Laurel Wilt (https://www.fdacs.gov/ Divisions-Offices/Plant-Industry/Pests-Diseases/ Laurel-Wilt-Disease)
- DPI—Save the Guac (https://www.fdacs.gov/ Consumer-Resources/Protect-Our-Environment/ Save-the-Guac)
- Southern Forest Health (USDA Forest Service) (http:// southernforesthealth.net/diseases)

#### **Literature Cited**

Atkinson, T. H., D. Carrillo, R. E. Duncan, and J. E. Peña. 2013. "Occurrence of *Xyleborus bispinatus* (Coleoptera: Curculionidae: Scolytinae) Eichhoff in South Florida." *Zootaxa* 3669 (1): 96–100.

Carrillo, D., R. E. Duncan, and J. E. Peña. 2012. "Ambrosia Beetles (Coleoptera: Curculionidae: Scolytinae) That Breed in Avocado Wood in Florida." *The Fla. Entomologist* 95 (3): 11–13.

Carrillo, D., R. E. Duncan, J. N. Ploetz, A. F. Campbell, R. C. Ploetz, and J. E. Peña. 2014. "Lateral Transfer of a Phytopathogenic Symbiont among Native and Exotic Ambrosia Beetles." *Plant Pathology* 63: 54–62. Crane, J. H., E. A. Evans, D. Carrillo, R. C. Ploetz, and A. J. Palmateer. 2015. "The Potential for Laurel Wilt to Threaten Avocado Production Is Real." ACTAS, Proceedings of the VIII Congreso Mundial de la Palta, Lima, Peru. 13–18 Sept. 2015.

Evans, E. A., and J. H. Crane. 2019. *Estimates of the Replacement Costs of Commercial and Backyard Avocado Trees in South Florida*. FE825. Gainesville: University of Florida Institute of Food and Agricultural Sciences. https://edis.ifas. ufl.edu/fe825.

Fraedrich, S. W. 2008. "California Laurel Is Susceptible to Laurel Wilt Caused by *Raffaelea lauricola*." *Plant Dis.* 92: 1469.

Fraedrich, S. W., T. C. Harrington, R. J. Rabaglia, M. D. Ulyshen, A. E. Mayfield III, J. L. Hanula, J. M. Eickwort, and D. R. Miller. 2008. "A Fungal Symbiont of the Redbay Ambrosia Beetle Causes a Lethal Wilt in Redbay and Other Lauraceae in the Southeastern United States." *Plant Dis.* 92: 215–224.

Fraedrich, S. W., T. C. Harrington, C. A. Bates, J. Johnson, L. S. Reid, G. S. Best, T. D. Leininger, and T. S. Hawkins. 2011. "Susceptibility to Laurel Wilt and Disease Incidence in Two Rare Plant Species, Pondberry and Pondspice." *Plant. Dis.* 95: 1056–1062.

Fraedrich, S. W., T. C. Harrington, and G. S. Best. 2015. "*Xyleborus glabratus* Attacks and Systemic Colonization by *Raffaelea lauricola* Associated with Dieback of *Cinnamomum camphora* in the Southeastern United States." *For. Path.* 45: 60–70.

Hughes, M. A., K. Shin, J. Eickwort, and J. A. Smith. 2012. "First Report of Laurel Wilt Disease Caused by *Raffaelea lauricola* on Silk Bay in Florida." *Disease Notes* 96: 910.

Hughes, M. A., G. Brar, R. C. Ploetz, and J. A. Smith. 2013. "Field and Growth Chamber Inoculations Demonstrate *Persea indica* a Newly Recognized Host of the Laurel Wilt Pathogen, *Raffaelea lauricola*." *Plant Health Progress* 14 (1). doi:10.1094/PHP-2013-0814-02-BR.

Hughes, M. A., A. Black, and J. A. Smith. 2014. "First Report of Laurel Wilt Caused by *Raffaelea lauricola* on Bay Laurel (*Laurus noblis*) in the United States." *Plant Dis.* 98: 1159.

Hughes, M. A., J. J. Riggins, F. H. Koch, A. I. Cognato, C. Adersno, J. P. Formby, T. J. Dreaden, R. C. Ploetz, and J. A.

Smith. 2017. "No Rest for the Laurels: Symbiotic Invaders Cause Unprecedented Damage to South USA Forests." *Biological Invasions* 19: 2143–2157.

Inch, S. A., and R. C. Ploetz. 2012. "Impact of Laurel Wilt, Caused by *Raffaelea lauricola*, on Xylem Function in Avocado, *Persea americana*." *For. Plath.* 42: 239–245.

Inch, S., R. Ploetz, B. Held, and R. Blanchette. 2012. "Histological and Anatomical Responses in Avocado, *Persea americana*, Induced by the Vascular Wilt Pathogen, *Raf-faelea lauricola*." *Botany* 90: 627–635.

Koch, F. H., and W. D. Smith. 2008. "Spatio-temporal Analysis of *Xyleborus glabratus* (Coleoptera: Curculionidae: Scolytinae) Invasion in Eastern U.S. Forests." *Environ. Entomol.* 37: 442–452.

Mayfield, A. E. III, and M. C. Thomas. 2006. "The Redbay Ambrosia Beetle, *Xyleborus glabratus* Eichhoff (Scolytinae: Curculionidae)." *FDACS Pest Alert* June 2006.

Mayfield, A. E. III, J. A. Smith, M. Hughes, and T. J. Dreaden. 2008. "First Report of Laurel Wilt Disease Caused by a *Raffaelea* sp. on Avocado in Florida." *Plant Dis.* 96: 976.

Okins, K. 2010. *Entomology Specimen Report E2010-1101-1*. Gainesville: FDACS-DPI.

Ploetz, R. C., J. E. Peña, J. A. Smith, T. J. Dreaden, J. H. Crane, T. Schubert, and W. Dixon. 2011. "Laurel Wilt, Caused by *Raffaelea lauricola*, Is Confirmed in Miami-Dade County, Center of Florida's Commercial Avocado Production." *Disease Notes* 95 (12): 1589.

Ploetz, R. C., and J. Konkol. 2013. "First Report of Gulf Licaria, *Licaria trianda*, as a Suspect of Laurel Wilt." *Plant Dis.* 97: 1248.

Rodgers, L., A. Derksen, and T. Pernas. 2014. "Expansion and Impact of Laurel Wilt in the Florida Everglades." *Fla. Entomologist* 97 (3): 1247–1250.

Snyder, J. R. 2014. "Ecological Implications of Laurel Wilt Infestation on Everglades Tree Islands, South Florida." U.S. Geological Survey Open-File Report 2014-1225.

Spence, D., M. Hughes, and J. Smith. 2013. "Laurel Wilt: an Exceptionally Damaging Exotic Disease that Threatens Florida's Forests." *Journal of Florida Studies* 1 (2). http:// www.journaloffloridastudies.org/0102laurelwilt.html. Spence, D., J. Smith, A. Mayfield III, J. Hulcr, R. Ploetz, and L. Stelinski. 2011. *Assessing the Survival of the Redbay Ambrosia Beetle and Laurel Wilt Pathogen in Wood Chips*. FOR289 (archived). Gainesville: University of Florida Institute of Food and Agricultural Sciences.

Spence, D. J., J. A. Smith, R. Ploetz, J. Hulcr, and L. L. Stelinski. 2013. "Effect of Chipping on Emergence of the Redbay Ambrosia Beetle (Coleoptera: Curculionidae: Scolytinae) and Recovery of the Laurel Wilt Pathogen from Infested Wood Chips." *Entomological Soc. of America* 106: 2093–2100.

USDA Forest Service. 2019. "Distribution of Counties with Laurel Wilt Disease by Year of Initial Detection." https://www.fs.usda.gov/Internet/FSE\_DOCUMENTS/ fseprd571973.pdf.

#### **Acknowledgments**

The authors thank the following supporting entities: USDA-NIFA grant 2015-51181-24257: Laurel Wilt of Avocado: Management of an Unusual and Lethal Disease; UF/IFAS; the Florida Avocado Administrative Committee; UF/IFAS Extension Miami-Dade County; and the Florida Department of Agriculture and Consumer Services.

#### Table 1. Known hosts of the redbay ambrosia beetle-laurel wilt pathogen in Florida.

Background	Common name	Scientific name	Literature cited
Native	Redbay	Persea borbonia	Fraedrich et al. 2008
	Swampbay	Persea palustris	Fraedrich et al. 2008
	Pondberry <sup>y</sup>	Lindera melissafolia	Fraedrich et al. 2008, 2011
	Northern spicebush <sup>z</sup>	Lindera benzoin	Fraedrich et al. 2008
	Lancewood <sup>z</sup>	Nectandra coriacea	Hughes and Ploetz, unpublished
	Sassafras	Sassafras albidum	Fraedrich et al. 2008
	Pondspice	Litsea aestivalis	Fraedrich et al. 2008, 2011
	Silk bay	Persea humilis	Hughes et al. 2012
	Gulf licaria <sup>z</sup>	Licaria trianda	Ploetz and Konkol 2013
Non-native	Camphor	Cinnamomum camphora	Fraedrich et al. 2015
	Avocado	Persea americana	Mayfield et al. 2008; Hansen and Davison 2012
	Bay laurel	Laurus noblis	Hughes et al. 2014
	Persea indica <sup>z</sup>	Persea indica	Hughes et al. 2013

<sup>z</sup> Experimentally shown to be susceptible to the laurel wilt pathogen.

#### Table 2. Mature avocado tree cultivars and their genetic background that have succumbed to the laurel wilt pathogen.

Cultivar name	Background <sup>z</sup>	Cultivar name	Background <sup>z</sup>
Arue	WI	Choquette	G-WI
Bernecker	WI	Hall	G-WI
Day	WI	Loretta	G-WI
Donnie	WI	Lula	G-WI
Dupuis	WI	Miguel	G-WI
Hardee	WI	Monroe	G-WI
Peterson	WI	Nadir	G-WI
Pollock	WI	Nesbitt	G-WI
Russell	WI	Tonnage	G-WI
Simmonds	WI	Tower-2	G-WI
Waldin	WI	Wheeling	G-WI
Beta	G-WI	Brogdon	G-M-WI
Booth 7	G-WI	Marcus Pumpkin	G
Booth 8	G-WI	Winter Mexican	G-M
Brooks Late	G-WI	Toni	Nd
Buck II	G-WI	Jim Lapeck	Nd

<sup>z</sup> WI = West Indian; G = Guatemalan; M = Mexican; G-WI, G-M, and G-M-WI = hybrids; Nd = not determined.